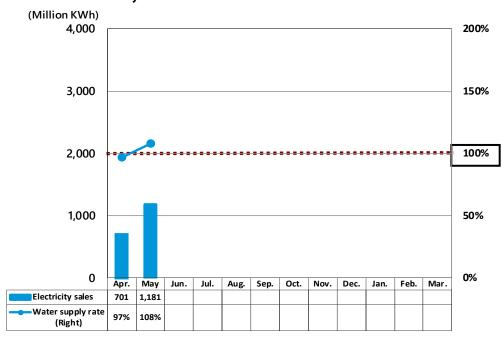

Monthly Electricity Sales: Domestic Power Generation Business



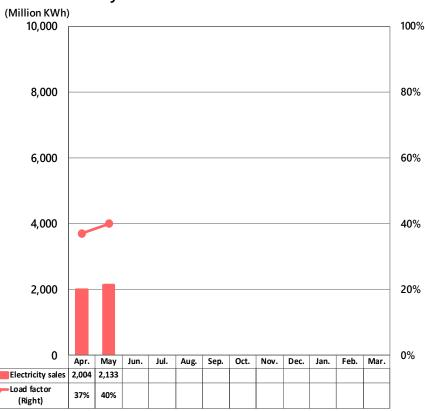
Hydroelectric Power:
Apr. 2025 - May 2025 Results (cumulative)
Water supply rate ⇒ 103%
Electricity sales ⇒ 1.8B kWh



Wind Power: Apr. 2025 - May 2025 Results (cumulative) Electricity sales ⇒ 0.22B kWh



Thermal Power:
Apr. 2025 - May 2025 Results (cumulative)
Load factor ⇒ 39%
Electricity sales ⇒ 4.1B kWh



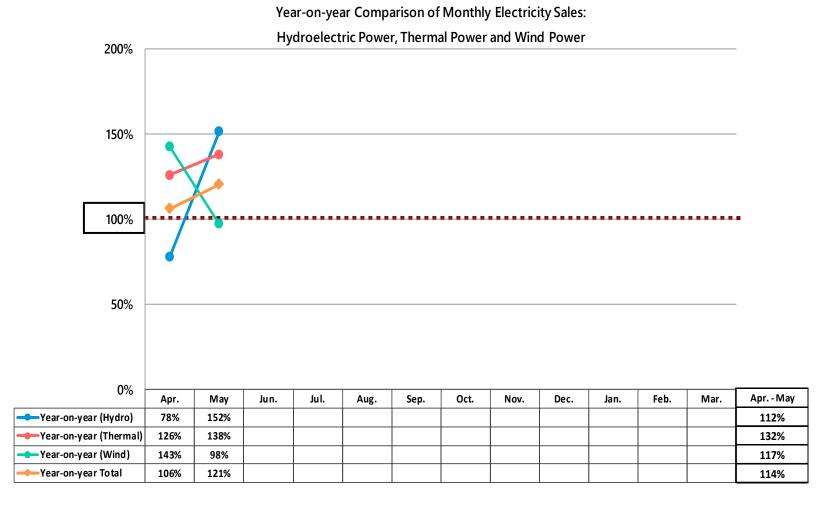
^{*}Thermal power electricity sales are consolidated result while load factor is non-consolidated result.

^{*}Figures are tentative and may be revised afterwards.

Changes in Monthly Electricity Sales: Domestic Power Generation Business



April 2025 - May 2025 Total Results ⇒ 8.5B kWh



^{*}Figures are tentative and may be revised afterwards.

^{*}Total volume includes electricity sales volume of hydro, thermal, wind and electricity purchased from external sources.

Domestic Electricity Sales Forecast*



(Unit: 100 million kWh)

			(Onit. 100 million kwm)	
	FY2025	FY2024	Year-on-year change	
	Forecast (AprMar.)	Results (AprMar.)	Increase/ Decrease	Increase/ Decrease (%)
III decelerate Person	22	0.0	_	0.407
Hydroelectric Power	93	86	/	8.1%
Water supply rate (%)	100%	91%	9 points	-
Thermal Power	416	412	4	1.0%
Load factor (%)	69%	58%	11 points	-
Wind Power	13	13	0	0.0%
Total	522	512	9	1.9%