Monthly Electricity Sales: Domestic Power Generation Business

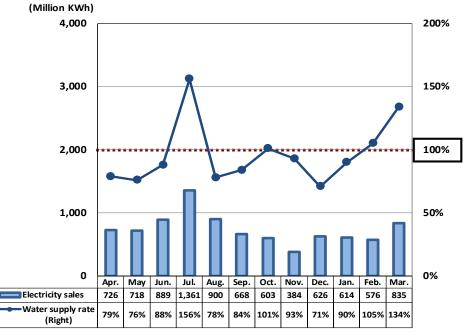


Hydroelectric Power:

Apr. 2020 - Mar. 2021 Results (cumulative)

Water supply rate ⇒ 96%

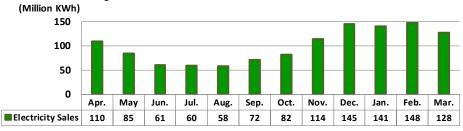
Electricity sales ⇒ 8.9B kWh



Wind Power :

Apr. 2020 - Mar. 2021 Results (cumulative)

Electricity sales ⇒ 1.21B kWh

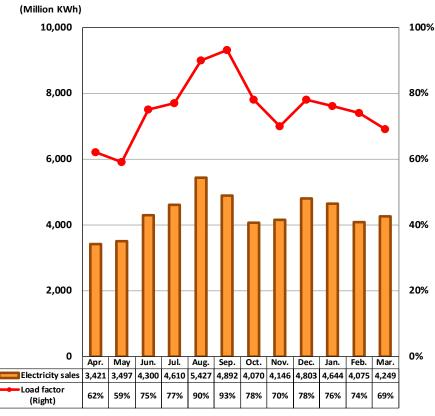


Thermal Power:

Apr. 2020 - Mar. 2021 Results (cumulative)

Load factor \Rightarrow 75%

Electricity sales ⇒ 52.1B kWh



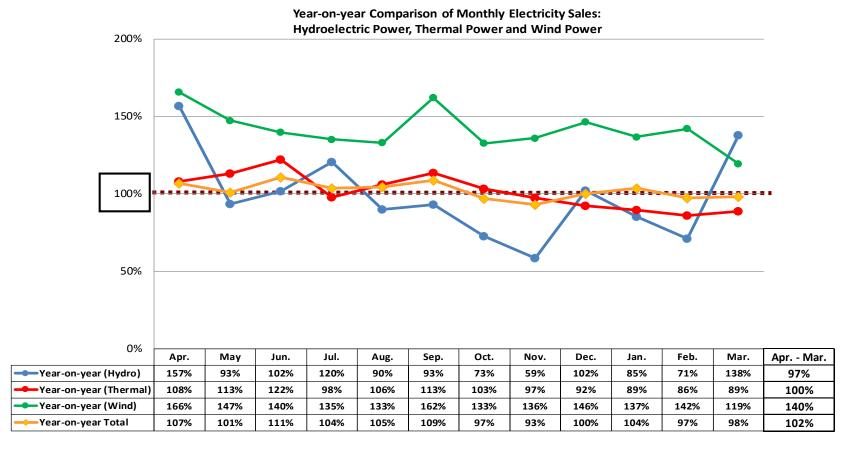
^{*}Thermal power electricity sales are consolidated result, load factor is non-consolidated result.

^{*}Figures are tentative and may be revised afterwards.

Changes in Monthly Electricity Sales: Domestic Power Generation Business Power



April 2020 - March 2021 Total Results (cumulative) ⇒ 74.5TWh



^{*} Figures are tentative and may be revised afterwards.

^{*} Total volume includes electricity sales volume of hydro, thermal, wind and electricity sourced eternally.