Monthly Electricity Sales: Domestic Power Generation Business

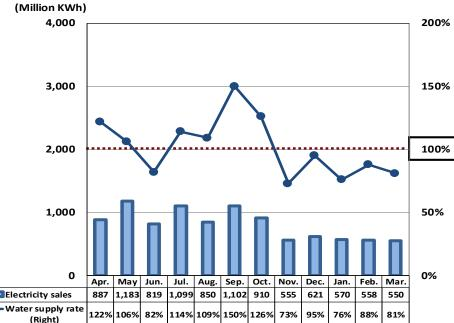




Apr. 2018 - Mar. 2019 Results (cumulative)

Water supply rate ⇒ 106%

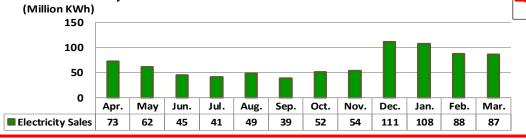
Electricity sales ⇒ 9.7B kWh



Wind Power :

Apr. 2018 - Mar. 2019 Results (cumulative)

Electricity sales ⇒ 0.81B kWh



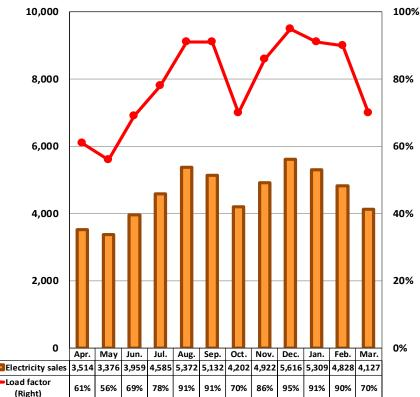
Thermal Power:

Apr. 2018 - Mar. 2019 Results (cumulative)

Load factor \Rightarrow 79%

Electricity sales ⇒ 54.9B kWh

(Million KWh)



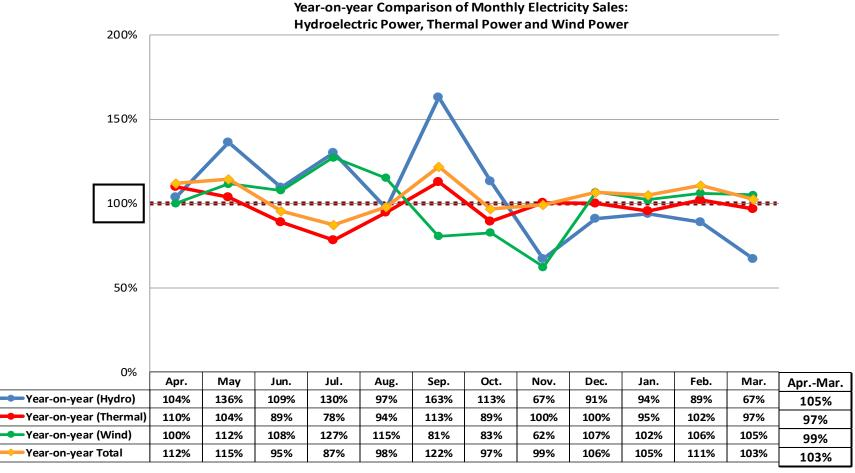
^{*}Thermal power electricity sales are consolidated result, load factor is non-consolidated result.

^{*}Figures are tentative and may be revised afterwards.

Changes in Monthly Electricity Sales: Domestic Power Generation Business Power



Apr. 2018 - Mar. 2019 Total Results (Cumulative) ⇒ 69.3TWh



^{*} Figures are tentative and may be revised afterwards.

^{*} Total volume includes electricity sales volume of hydro, thermal, wind and electricity sourced eternally.