## **Monthly Electricity Sales: Domestic Power Generation Business**

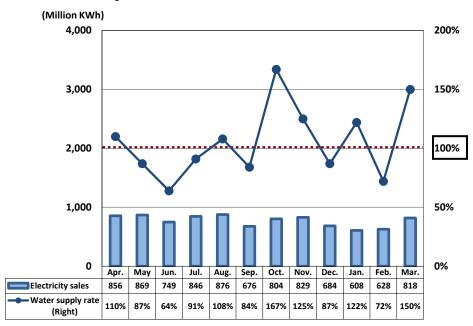


Hydroelectric Power:

Apr. 2017 - Mar. 2018 Results (cumulative)

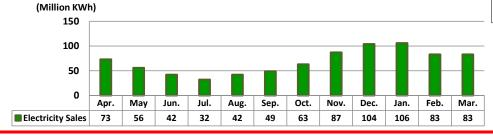
Water supply rate  $\Rightarrow$  105%

Electricity sales ⇒ 9.2B kWh



## Wind Power :

Apr. 2017 - Mar. 2018 Results (cumulative) Electricity sales ⇒ 0.82B kWh

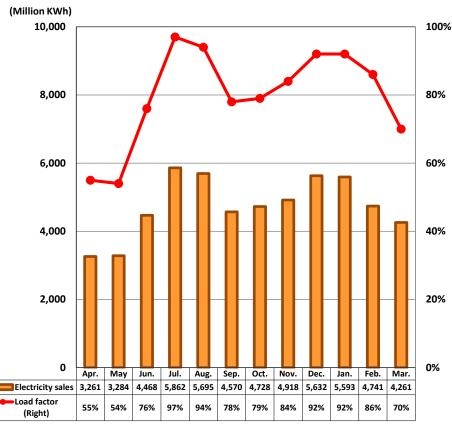


## Thermal Power:

Apr. 2017 - Mar. 2018 Results (cumulative)

Load factor  $\Rightarrow$  80%

Electricity sales ⇒ 57.0B kWh

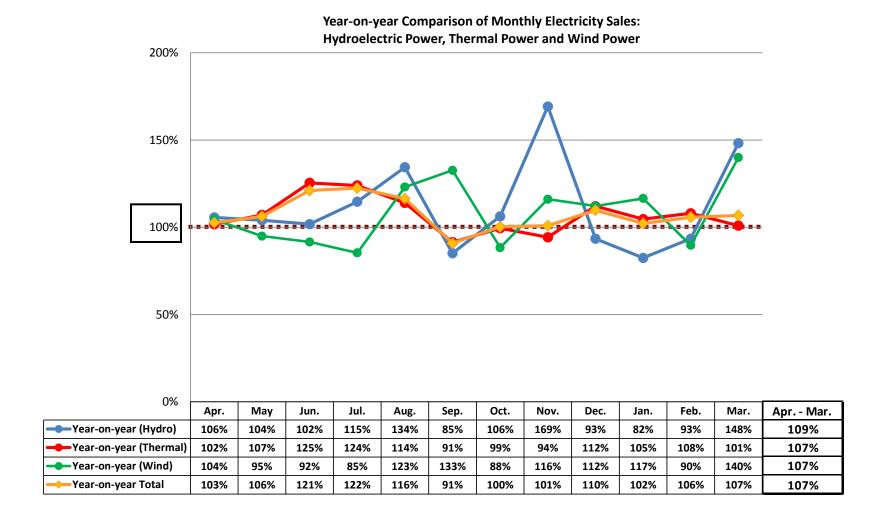


<sup>\*</sup>Thermal power electricity sales are consolidated result, load factor is non-consolidated result.

<sup>\*</sup>Figures are tentative and may be revised afterwards.

## Changes in Monthly Electricity Sales: Domestic Power Generation Business Power





<sup>\*</sup>Figures are tentative and may be revised afterwards.