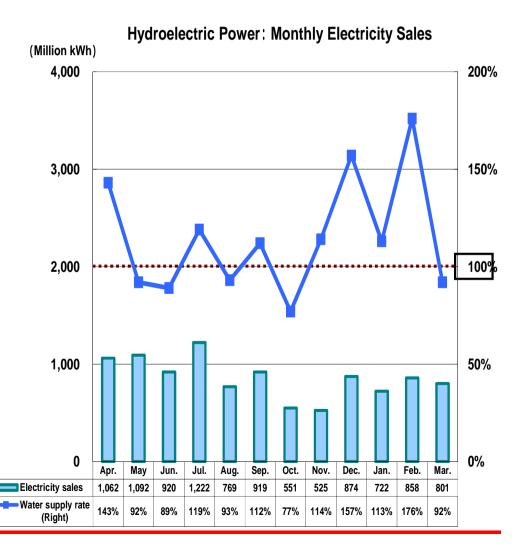
## Monthly Electricity Sales: Wholesale Electric Power Business

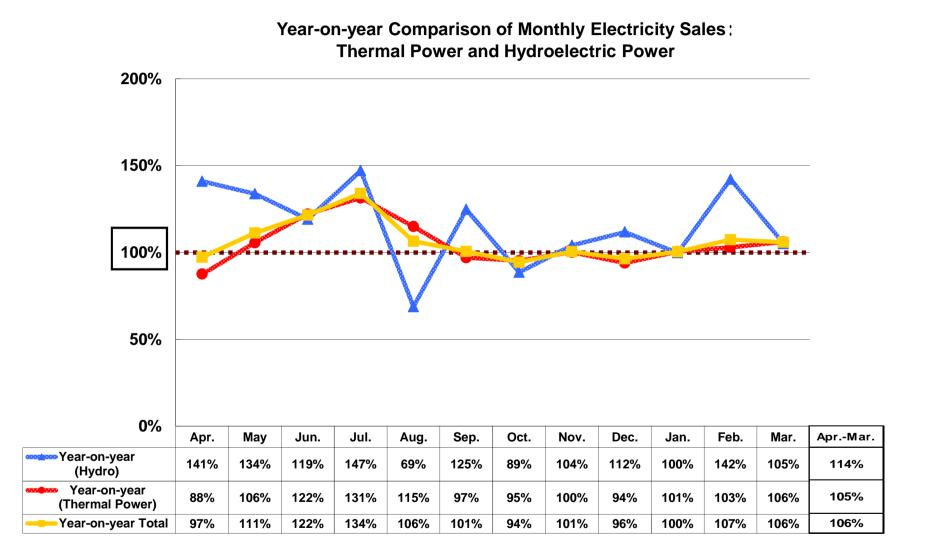
- Thermal Power: Apr. 2015 - Mar. 2016 Results (cumulative) Load factor Electricity sales
  55.0B kWh
- Thermal Power: Monthly Electricity Sales (Million kWh) 10,000 100% 8,000 80% 6,000 60% 4,000 40% 2,000 20% 0 0% Apr. May Jun. Jul. Aug. Sep. Oct. Nov. Dec. Jan. Feb. Mar. 4,341 Electricity sales 2,982 3,529 4,508 5,690 5,693 4,717 4,466 4,646 5,295 4,920 4,220 \_oad factor 53% 60% 80% 97% 98% 84% 74% 79% 79% 91% 90% 72% (Right)

 Hydroelectric Power: Apr. 2015 - Mar. 2016 Results (cumulative) Water supply rate 111% Electricity sales 10.3B kWh

WER

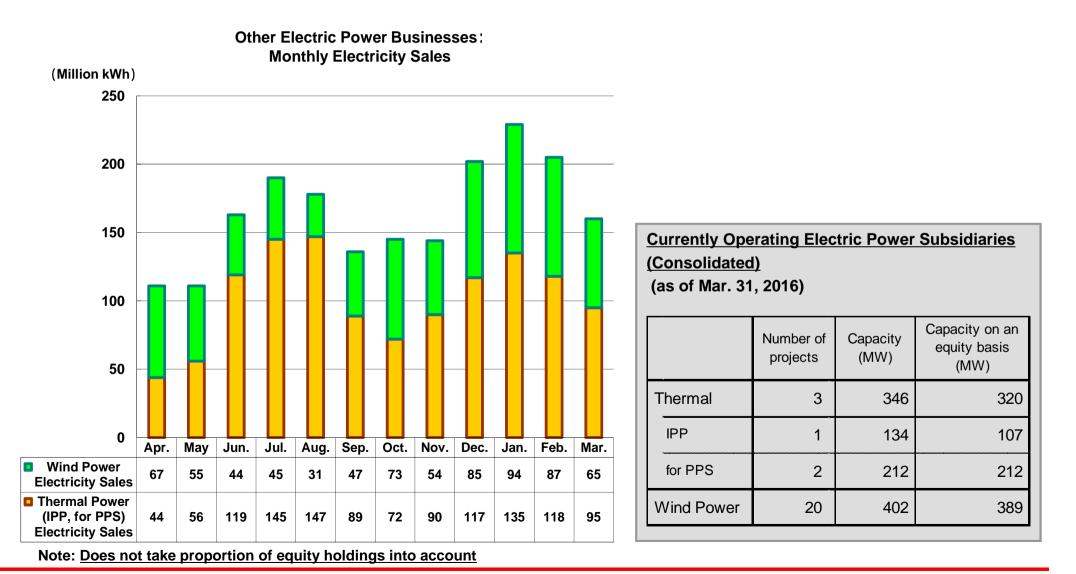


\*Figures are tentative and may be revised afterwards.





 Other Electric Power Businesses (IPP/for PPS, Wind Power): Total Electricity Sales (cumulative Apr. 2015 - Mar. 2016)
1.9B kWh



\*Figures are tentative and may be revised afterwards.