Wholesale Electric Power Business: Monthly Electricity Sales

(Right)



Thermal Power: Apr.2008 - Mar.2009 Results (Cumulative)

Load factor 76%

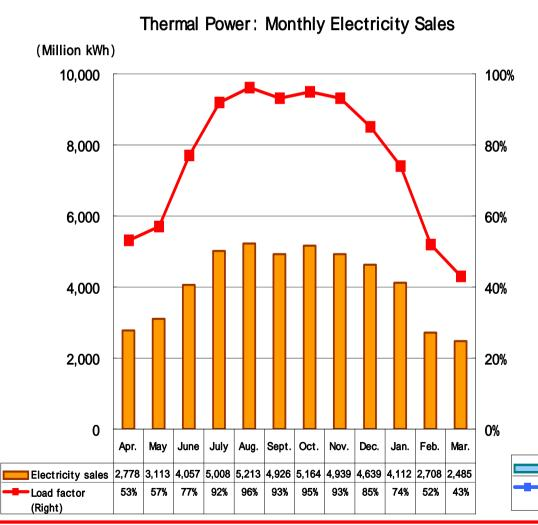
Electricity sales 49.1B kWh

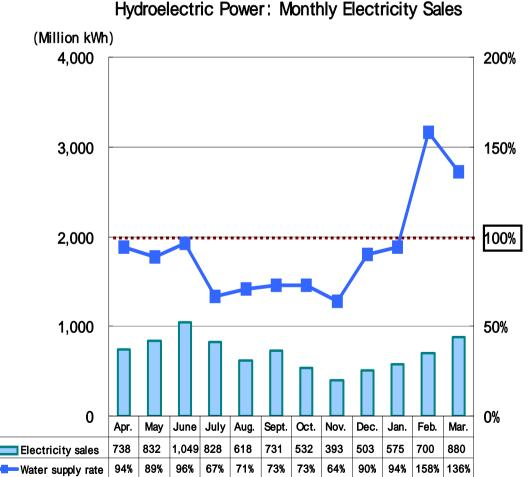
*Electricity generated for the test run at the Isogo New No.2 was also included in Electricity sales since January 2009

Hydroelectric Power: Apr.2008 - Mar.2009 Results (Cumulative)

Water supply rate 88%

Electricity sales 8.3B kWh

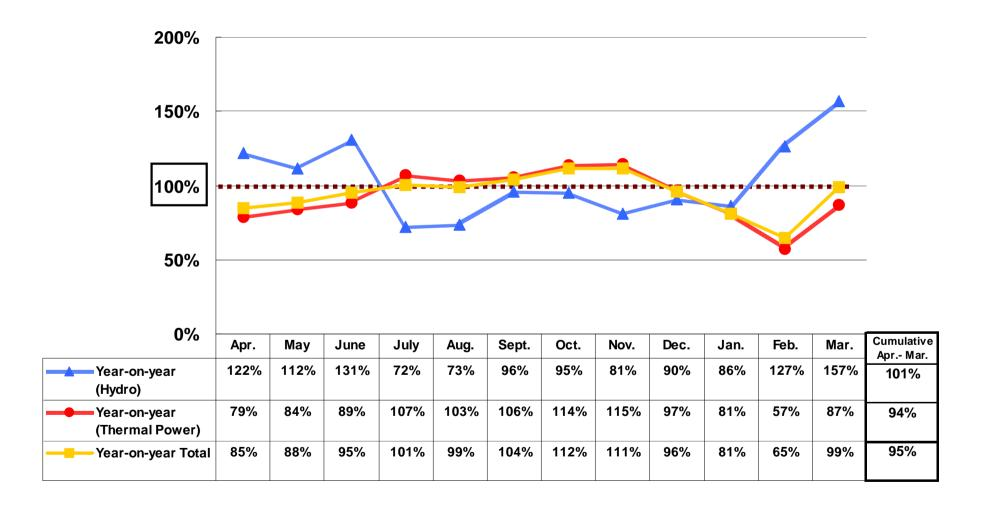




Wholesale Electric Power Business: Changes in Monthly Electricity Sales **POWER**



Year-on-year Comparison of Monthly Electricity Sales: **Thermal Power and Hydroelectric Power**



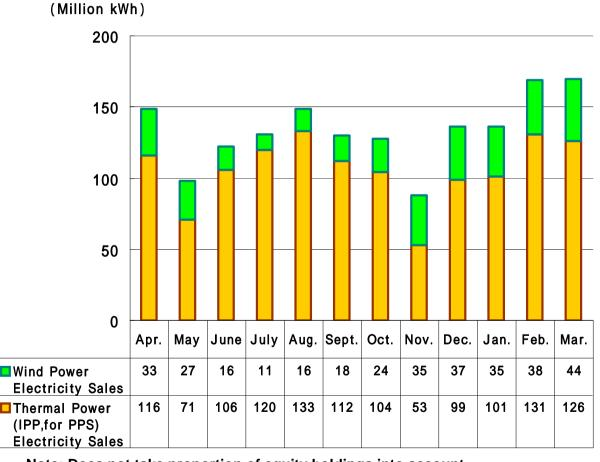
Other Electric Power Businesses: Monthly Electricity Sales



Other Electric Power Businesses (IPP, for PPS, Wind Power):

Total Electricity Sales (Cumulative Apr.2008 - Mar.2009) 1.6B kWh

Other Electric Power Businesses: Monthly Electricity Sales



Currently Operating Electric Power Subsidiaries (Consolidated) (as of Mar. 31, 2009)	
(for P P S) Ichihara Power 1	34 MW (80%) 10 MW (60%) 08 MW (100%)
Wind Power: Dream-Up Tomamae 31 MW (100%) Green Power Kuzumaki 21 MW (100%) Nikaho-Kogen Wind Power 25 MW (67%) Nagasaki Shikamachi Wind Power 15 MW (70%) Green Power Aso 18 MW (81%) J-Wind TAHARA 22 MW (66%) Green Power Setana 12 MW (100%) Green Power Koriyama Nunobiki 66 MW (100%)	
Note: equity stake shown in parentheses	

Note: Does not take proportion of equity holdings into account

Note: Wind Power doesn't include three projects, in which we acquired another company's holdings on February 2009.