Wholesale Electric Power Business: Monthly Electricity Sales



Thermal Power: Apr.2007 – Mar.2008 Results (Cumulative)

Load factor ⇒ 81 %

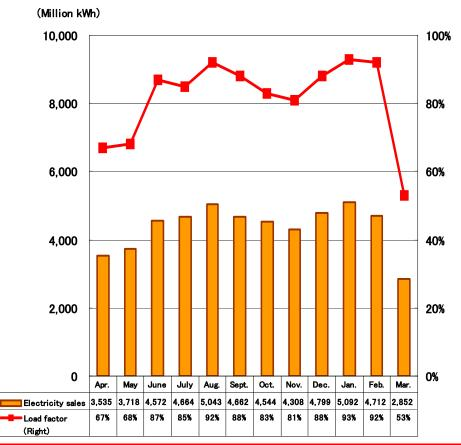
Electricity sales ⇒ 52.5B kWh

Hydroelectric Power: Apr.2007 – Mar.2008 Results (Cumulative)

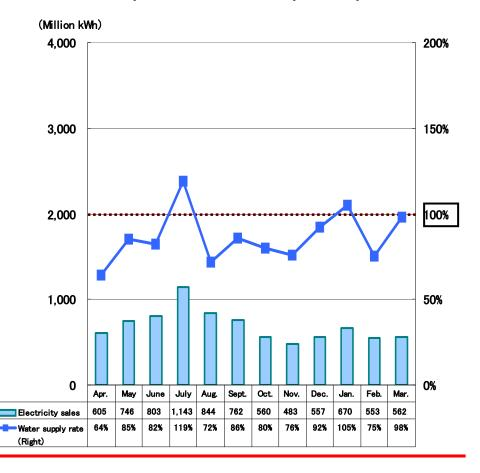
Water supply rate ⇒ 85 %

Electricity sales ⇒ 8.3B kWh

Thermal Power: Monthly Electricity Sales



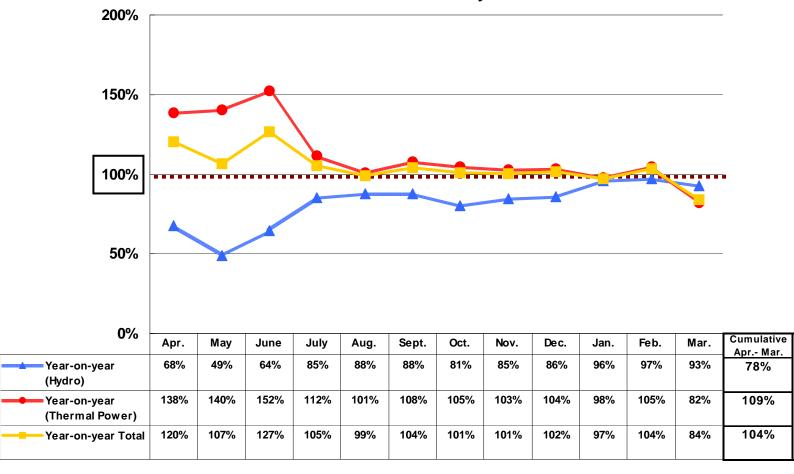
Hydroelectric Power: Monthly Electricity Sales



Wholesale Electric Power Business: Changes in Monthly Electricity Sales **POWER**



Year-on-year Comparison of Monthly Electricity Sales: Thermal Power and Hydroelectric Power

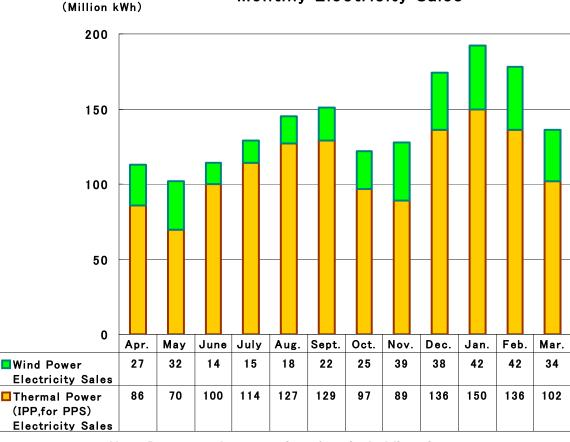


Other Electric Power Businesses: Monthly Electricity Sales



Other Electric Power Businesses (IPP, for PPS, Wind Power):
Total Electricity Sales (Cumulative Apr.2007 - Mar.2008) ⇒ 1.7B kWh

Other Electric Power Businesses: Monthly Electricity Sales



Currently Operating Electric Power Subsidiaries (Consolidated) (as of Mar. 31, 2008) Thermal Power: (IPP) **Itoigawa Power** 134 MW (80%) (for PPS) **Ichihara Power** 110 MW (60%)**Bay Side Energy** (100%)108 MW Wind Power: **Dream-Up Tomamae** 31 MW (100%) **Green Power Kuzumaki** 21 MW (100%) Nikaho-Kogen 25 MW (67%) Nagasaki Shikamachi 15 MW (70%) **Green Power Aso** 18 MW (81%) J-Wind TAHARA 22 MW (66%) **Green Power Setana** 12 MW (100%) Green Power Koriyama Nunobiki 66 MW (100%) Note: equity stake shown in parentheses

Note: Does not take proportion of equity holdings into account