Wholesale Electric Power Business: Monthly Electricity Sales



Thermal Power: Apr.2006 - Mar.2007 Results

(Cumulative)

Load factor 75 %

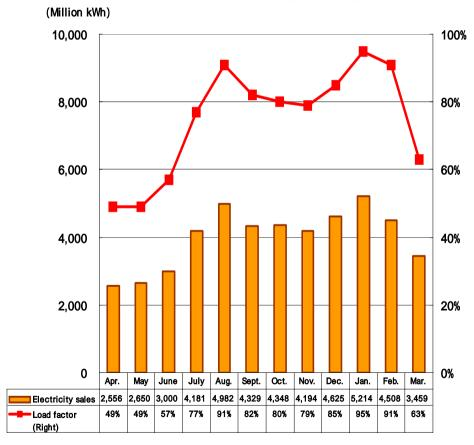
Electricity sales 48.0B kWh

Hydroelectric Power: Apr.2006 - Mar.2007 Results (Cumulative)

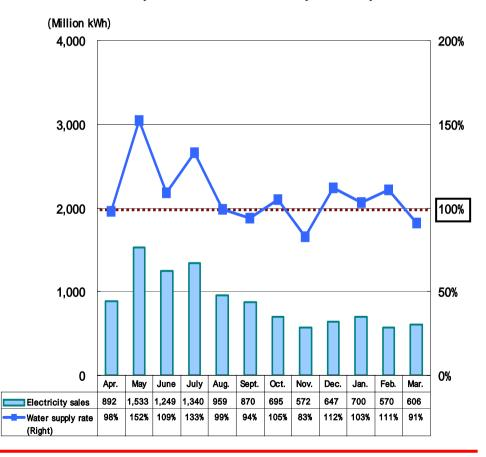
Water supply rate 112 %

Electricity sales 10.6B kWh





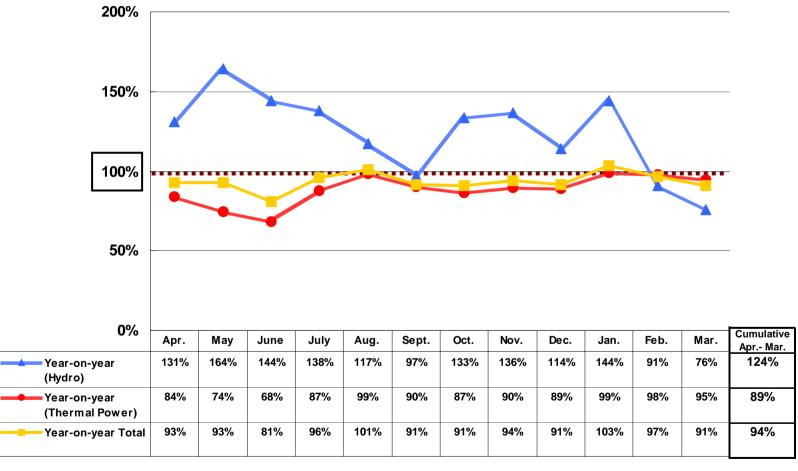
Hydroelectric Power: Monthly Electricity Sales



Wholesale Electric Power Business: Changes in Monthly Electricity Sales **POWER**







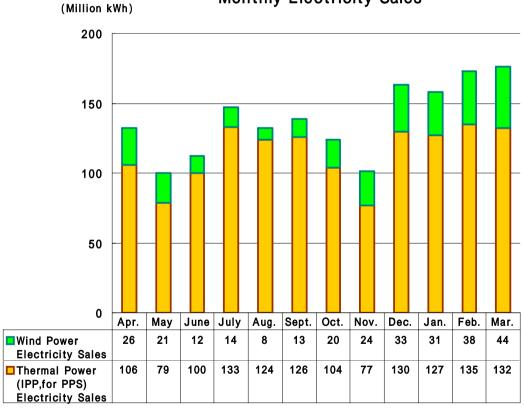
Other Electric Power Businesses: Monthly Electricity Sales



Other Electric Power Businesses (IPP, for PPS, Wind Power):

Total Electricity Sales (Cumulative Apr.2006 - Mar.2007) 1.7 B kWh





Currently Operating Electric Power Subsidiaries (Consolidated) (as of Mar.31, 2007)
Thermal Power:
(IPP)
Itoigawa Power 134 MW (80%)
(for PPS)
Ichihara Power 110 MW (60%)
Bay Side Energy 108 MW (100%)
Wind Power: Dream-Up Tomamae 31 MW (100%) Green Power Kuzumaki 21 MW (100%) Nikaho-Kogen 25 MW (67%) Nagasaki Shikamachi 15 MW (70%) Green Power Aso 18 MW (81%) J-Wind TAHARA 22 MW (66%) Green Power Setana 12 MW (100%) Green Power Koriyama Nunobiki 66 MW (100%)
Note: equity stake shown in parentheses

Note: Does not take proportion of equity holdings into account