## **Wholesale Electric Power Business: Monthly Electricity Sales**



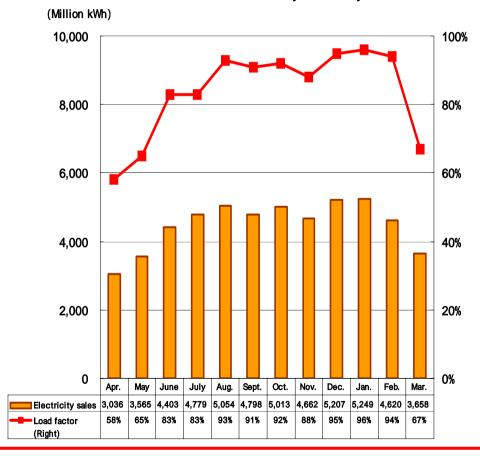
Thermal Power: Apr.2005 - Mar. 2006 Results (Cumulative)

Load factor 84 % Electricity sales 54.0B kWh

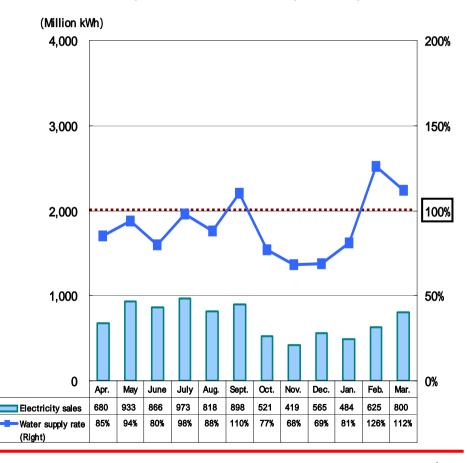
Hydroelectric Power: Apr.2005 - Mar. 2006 Results (Cumulative)

Water supply rate 90 % Electricity sales 8.6B kWh





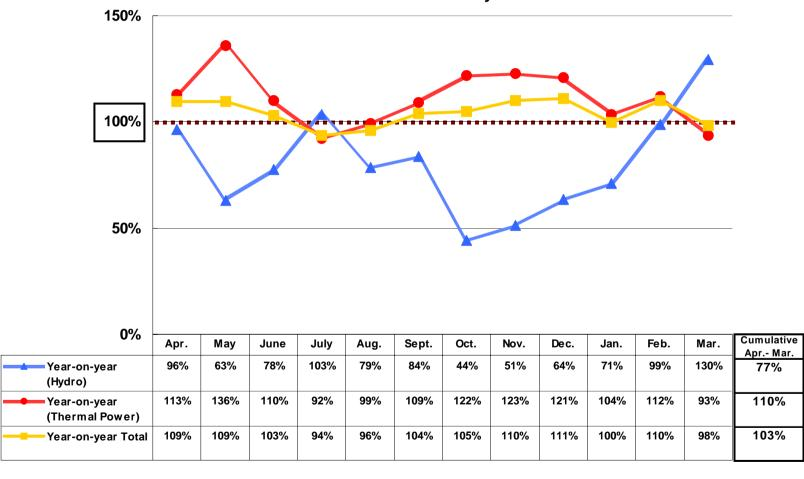
#### Hydroelectric Power: Monthly Electricity Sales



# Wholesale Electric Power Business: Changes in Monthly Electricity Sales **POWER**



### Year-on-year Comparison of Monthly Electricity Sales: **Thermal Power and Hydroelectric Power**



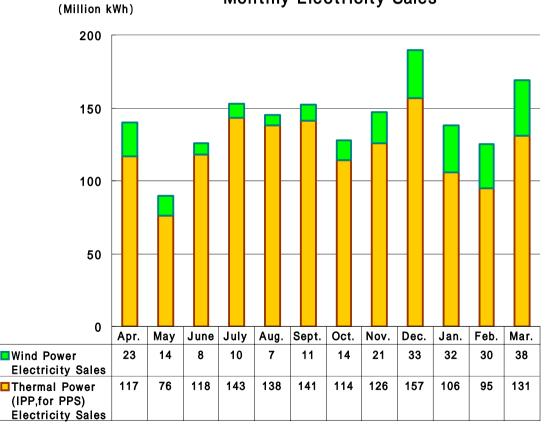
## Other Electric Power Businesses: Monthly Electricity Sales



Other Electric Power Businesses (IPP, for PPS, Wind Power):

Total Electricity Sales (Cumulative Apr.2005 - Mar.2006) 1.7 B kWh





**Currently Operating Electric Power Subsidiaries** (Consolidated) (as of Mar.31, 2006) **Thermal Power:** (IPP) **Itoigawa Power** 134 MW (80%) (for PPS) **Ichihara Power** 110 MW (60%) (100%) **Bay Side Energy** 108 MW Wind Power: **Dream-Up Tomamae** 31 MW (100%) **Green Power Kuzumaki** 21 MW (100%) Nikaho-Kogen 25 MW (67%) Nagasaki Shikamachi 15 MW (70%) **Green Power Aso** 18 MW (81%) **J-Wind TAHARA** 22 MW (66%) **Green Power Setana** 12 MW (100%) Note: equity stake shown in parentheses

Note: Does not take proportion of equity holdings into account